Proposed Coldean Neighbourhood Area and forum

Responses to this survey: 22

Number of responses received

| Consultation portal | 13 |
|---------------------|----|
| Email | 9 |
| Total | 22 |

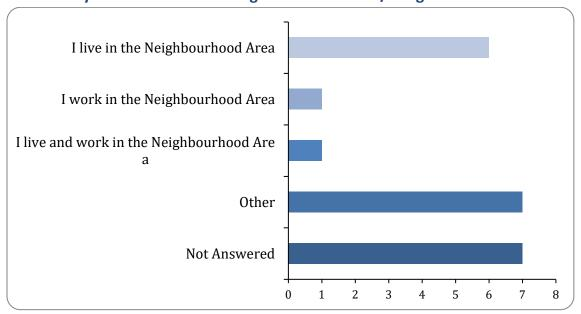
Type of respondents

| Individual | 10 |
|--------------|----|
| Organisation | 12 |
| Total | 22 |

Location of respondents

| Within proposed neighbourhood area | 8 |
|-------------------------------------|----|
| Outside proposed neighbourhood area | 14 |
| Total | 22 |

6: What is your interest in the Neighbourhood Area / Neighbourhood Forum?



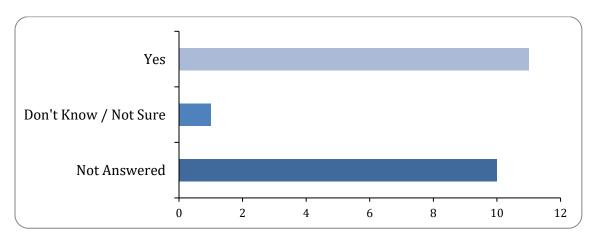
| Option | Total | Percent |
|---|-------|---------|
| I live in the Neighbourhood Area | 6 | 27.27% |
| I work in the Neighbourhood Area | 1 | 4.55% |
| I live and work in the Neighbourhood Area | 1 | 4.55% |
| Other | 7 | 31.82% |
| Not Answered | 7 | 31.82% |

7: Further information about your interest in the Neighbourhood Area if you ticked 'other' in Question 6 above

There were 7 responses to this part of the question.

8: Do you recognise the proposed area as a distinct neighbourhood?

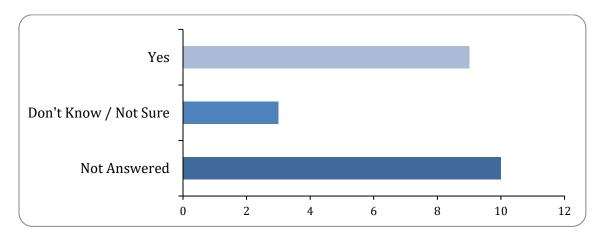
There were 12 responses to this part of the question.



| Option | Total | Percent |
|-----------------------|-------|---------|
| Yes | 11 | 50.00% |
| No | 0 | 0.00% |
| Don't Know / Not Sure | 1 | 4.55% |
| Not Answered | 10 | 45.45% |

9: Do you think that the boundaries of the proposed area are appropriate?

There were 12 responses to this part of the question.



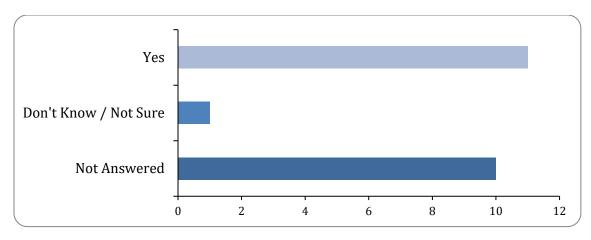
| Option | Total | Percent |
|-----------------------|-------|---------|
| Yes | 9 | 40.91% |
| No | 0 | 0.00% |
| Don't Know / Not Sure | 3 | 13.64% |
| Not Answered | 10 | 45.45% |

10: Please add any further comments you have about the proposed Neighbourhood Area.

There were 13 responses to this part of the question see Appendix 5.

11: Do you think the "Coldean Neighbourhood Forum" should be approved (designated)?

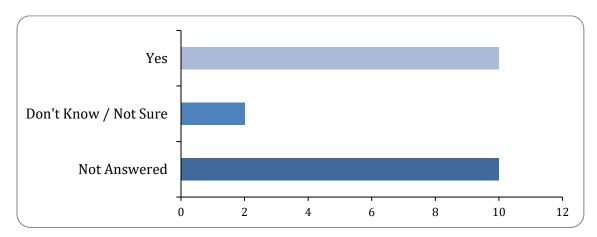
There were 12 responses to this part of the question.



| Option | Total | Percent |
|-----------------------|-------|---------|
| Yes | 11 | 50.00% |
| No | 0 | 0.00% |
| Don't Know / Not Sure | 1 | 4.55% |
| Not Answered | 10 | 45.45% |

12: Is the Forum representative of people who live and work in the area?

There were 12 responses to this part of the question.



| Option | Total | Percent |
|-----------------------|-------|---------|
| Yes | 10 | 45.45% |
| No | 0 | 0.00% |
| Don't Know / Not Sure | 2 | 9.09% |
| Not Answered | 10 | 45.45% |

13: Please add any further comments you have about the proposed Neighbourhood Forum.

There were 14 responses to this part of the question. See Appendix 5.